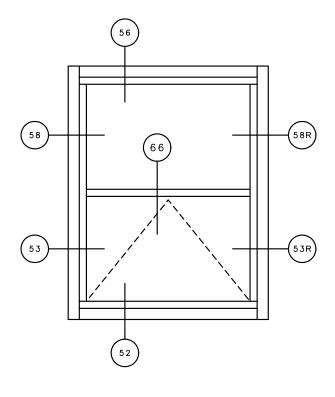
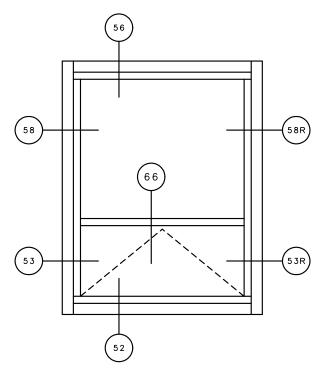
IMPERIAL COMMERCIAL Awning







KΒ

General Notes:

Not to Scale

Due to continual product development, detail and technical data are subject to change without notice

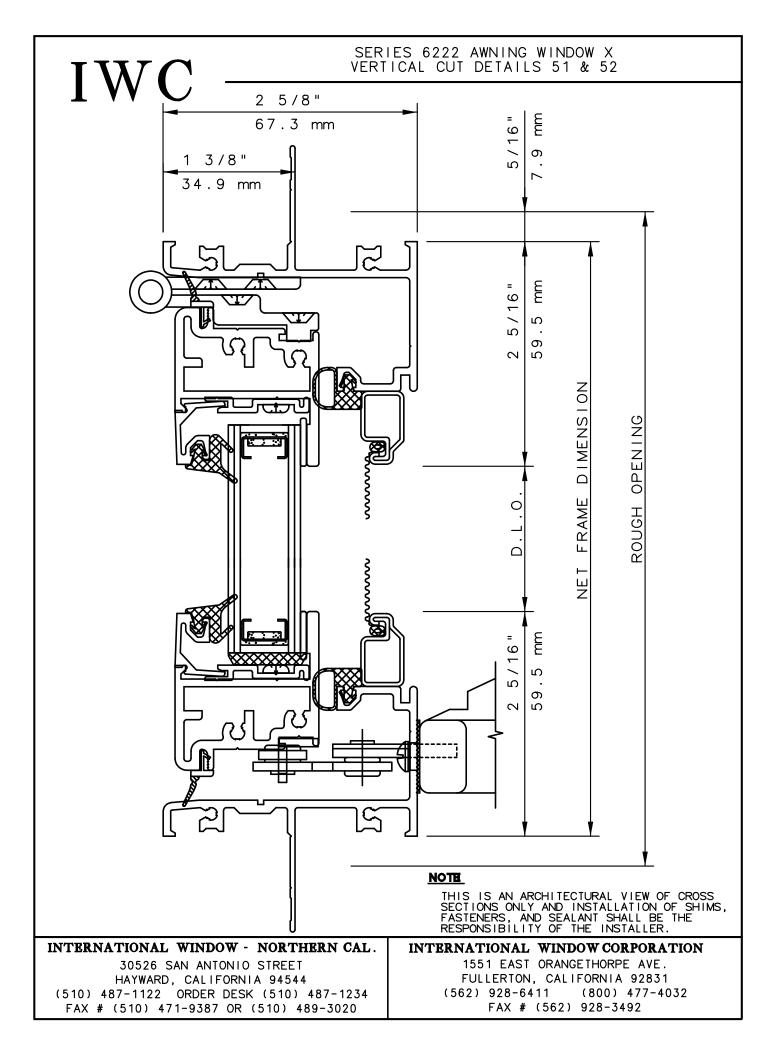
For latest product specifications please go to our website: www.intlwindow.com or contact your IWC Representative

This is an architectural view of cross sections only and installation of shims, fasteners and sealant shall be the responsibility of the installer



IWC - SOUTHERN CA | IWC - NORTHERN CA IMPERIAL COMMERCIAL 6200 | WWW.INTLWINDOW.COM

Rev. 0113 Form: 6200a__HB_elev.pdf IWC Architectural Design Detail



SERIES 6222 AWNING WINDOW X HORIZONTAL CUT DETAILS 53 & 53R IWC ROUGH OPENING NET FRAME DIMENSION 2 5/16 " 5/16 " 2 5/16 D.L.O. 59.5 mm 59.5 mm 7.9 mm í ~~~~~ E = ø M ß \sim ШШ \sim 9 = ω თ ~ Μ • 4 <u>_</u> M NOTE THIS IS AN ARCHITECTURAL VIEW OF CROSS SECTIONS ONLY AND INSTALLATION OF SHIMS, FASTENERS, AND SEALANT SHALL BE THE RESPONSIBILITY OF THE INSTALLER. INTERNATIONAL WINDOW - NORTHERN CAL. INTERNATIONAL WINDOW CORPORATION 1551 EAST ORANGETHORPE AVE. 30526 SAN ANTONIO STREET

HAYWARD, CALIFORNIA 94544 (510) 487-1122 ORDER DESK (510) 487-1234 FAX # (510) 471-9387 OR (510) 489-3020

FULLERTON. CALIFORNIA 92831 (562) 928-6411 (800) 477-4032

FAX # (562) 928-3492

